



Piezoelectric Sensors: The Superior Choice for Early Fault Detection in Machine Health Monitoring

Written By Matthew Negaard, PCB Piezotronics

pcb.com | 1 800 959 4464

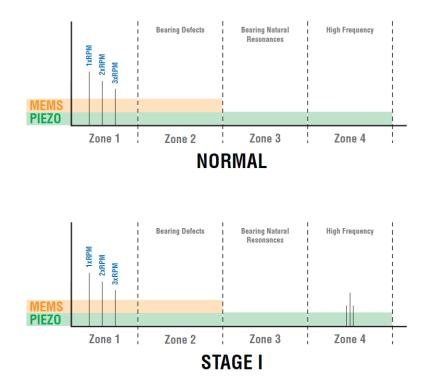
In an industrial era marked by interconnectivity and seamless data-sharing between devices, the preventative maintenance sector is now strongly trending towards accelerometers with capabilities such as wireless transmission, digital outputs like IO-Link, and edge processing of data at the sensor level. But even as advancements are made in how data is output, the most trusted sensing technologies for machine health monitoring remain the same; they are either piezoelectric or capacitive MEMS (micro-electro-mechanical systems).

In this paper, we examine these two leading sensor types and evaluate their performances at frequencies associated with common faults. We find that piezoelectric sensors outperform MEMS accelerometers in terms of frequency range for early detection, making them the preferred option for machine health monitoring applications.

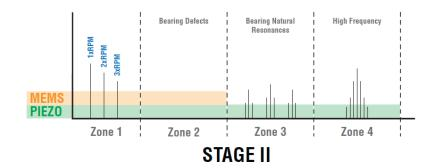
Why is Frequency Range Important?

In the realm of consumer electronics, MEMS accelerometers have earned their popularity due to their low production costs and ability to measure frequencies down to 0 Hz. However, when it comes to machine health monitoring, the requirements change drastically. The low-frequency vibration range detectable with MEMS devices are typically associated with the late stages of rolling element bearing failure, while wider range capabilities become critical to catching early fault warnings. Consequently, relying solely on MEMS accelerometers for machine health monitoring could lead to delayed detection and significant damage to the equipment. To ensure the earliest detection of potential issues and prevent catastrophic failures, piezoelectric sensors prove to be the superior choice.

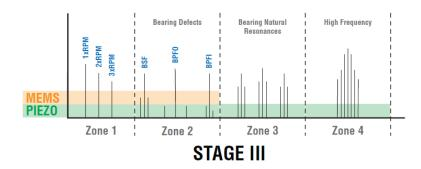
To visualize the importance of broad frequency range capabilities, consider the vibration frequencies associated with the four stages of bearing failure:



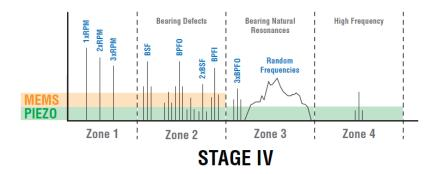
During the preliminary stages of bearing failure, the first signs of deterioration begin to emerge. This stage is characterized by metal-to-metal impacts most commonly caused by lack of lubrication. Bearing-generated fault energy begins as ultrasonic frequencies from about 1,200K to 3,600K CPM (20,000 - 60,000Hz), typically detectable only with spike energy or shock pulse instrumentation. Piezo-based accelerometers begin to detect the early onset of microscopic cracks or pitting at the lower end of the high frequency range. Assessing lubrication conditions or alignment at this early phase can prevent any significant issue; however, without intervention, the damage progresses, leading to the next stage of failure.



In the second stage of failure, the damage from the preliminary stage begins to manifest more noticeably. Minor defects excite a resonance response of the accelerometer assembly, which is picked up with a spectrum analyzer in the middle of the spectrum as frequencies of about 120K-480K CPM (2,000 – 8,000 Hz). The deterioration becomes visible on the bearing surface, and the wear or damage may start affecting the overall life of the bearing. At this stage, the bearing may start exhibiting increased noise, vibration, and sometimes increased temperature. It is likely that the bearing will need to be replaced, and associated machine shutdown times may lead to loss of productivity. Nonetheless, it is crucial to detect and address the issues early in this stage to prevent further deterioration and potential equipment failure.



As bearing failure progresses to the third stage, the damage becomes severe, and the bearing's performance significantly declines. Increased vibration and elevated operating temperatures are common indicators of this advanced stage. Sideband frequencies may also be present above and below the defect frequencies. Critical machines should undergo additional vibration analysis to assess for damage. If the bearing reaches this stage without intervention, the risk of catastrophic failure and associated machinery breakdown is significant.

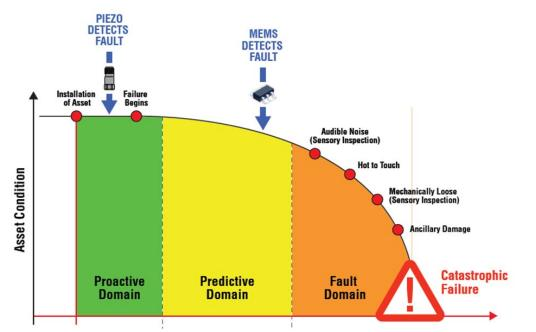


The catastrophic fourth phase is the final and most severe stage of bearing failure. At this point, the bearing experiences a complete breakdown, rendering it unable to support the load or operate effectively. Bearing fault derived frequencies will now be evident in the low frequency domain below 5,000 Hz. Catastrophic failure can result in collateral damage to surrounding machinery, extensive downtime, and costly repairs. This stage is characterized by complete bearing seizure, fragmentation, or total loss of functionality.

Essentially, the detection of higher frequencies could mean the difference between simple preventative maintenance and costly repair. Unlike MEMS devices, piezoelectric accelerometers accurately measure vibrations across a wide frequency range, including the high-frequency region. This capability is invaluable for machine health monitoring applications, as it enables the detection of subtle anomalies and vibrations at the earliest stages of equipment deterioration.

Takeaway: Early Detection Prevents Catastrophic Failures

Machine health monitoring aims to identify potential issues and failures before they escalate into catastrophic events. By utilizing piezoelectric sensors, engineers and technicians can detect and analyze vibrations across a wide range, encompassing both low and high frequencies. This versatility makes piezoelectric sensors ideal for a variety of machine health monitoring applications, including rotating machinery, industrial equipment, and structural health monitoring. The ability to detect subtle vibrations at an early stage empowers maintenance teams to take prompt action, preventing costly breakdowns and minimizing downtime.



The broad frequency range of piezoelectric sensors allows for earlier fault detection compared to MEMS sensors, enabling technicians to take corrective action well before failure is imminent.

In addition to their wide frequency range, piezoelectric sensors offer exceptional reliability and accuracy, providing a comprehensive view of the equipment's health. With reliable and precise data, maintenance professionals can make informed decisions, optimize maintenance schedules, and prevent costly unplanned downtime.



3425 Walden Avenue, Depew, NY 14043 USA

pcb.com/imi-sensors | imi@pcb.com | 800 959 4464 | +1 716 684 0003

© 2023 PCB Piezotronics - all rights reserved. PCB Piezotronics is a wholly-owned subsidiary of Amphenol Corporation. Endevco is an assumed name of PCB Piezotronics of North Carolina, Inc., which is a wholly-owned subsidiary of PCB Piezotronics, Inc. Second Shop, Inc. are wholly-owned subsidiary of PCB Piezotronics, Inc. Inter Whold Shop, Inc. are wholly-owned subsidiary of PCB Piezotronics, Inc. Inter Whold Shop, Inc. are wholly-owned subsidiary of PCB Piezotronics, Inc. Inter Whold Shop, Inc. are wholly-owned subsidiary of PCB Piezotronics, Inc. Inter Whold Shop, Inc. are wholly-owned subsidiary of PCB Piezotronics, Inc. Inter Whold Shop, Inc. are wholly-owned subsidiary of PCB Piezotronics, Inc. PCB Piezotronics, Inc. Except for any third party marks for which attribution is provided herein, the company names and product names used in this document may be the registered trademarks or unregistered trademarks of PCB Piezotronics, Inc., PCB Piezotronics of North Carolina, Inc. (d/b/a Endevco), The Modal Shop, Inc. or Accumetrics, Inc. Detailed trademark ownership information is available at www.pcb.com/trademarkownership.