



MODELS 354B04 & 354B05

CASE ISOLATED TRIAXIAL ICP® ACCELEROMETERS WITH TEDS

- Case isolated titanium housing reduces noise caused by high magnetic fields
- Low outgassing and hermetically sealed for use under a vacuum
- Thru-hole mount with supplied mounting screws¹
- TEDS 1.0, IEEE 1451.4 enabled

¹ Glue mount is also possible without the need for an isolation layer



FEATURING EXPANDED FREQUENCY RANGE UP TO 10,000 HZ

PCB® is launching new models 354B04 and 354B05 accelerometers with extended upper frequency limit of 10,000 Hz at 5% deviation. They utilize ceramic sensing elements in a shear arrangement, offering high output and low noise for excellent signal to noise ratio. Their case-isolated design with titanium housing provides ruggedness and reduces noise with much improved longevity over use of non-isolated accelerometers with insulated coatings or polyimide tape. Integrated ICP® electronics provide a low impedance voltage output capable of being transmitted over long cable lengths. The thru-hole, hermetically sealed housing installs with a single fastener, allowing 360 degree rotation to align specific axes. Output is through a ¼-28 four pin connector wired for TEDS IEEE 1451.4 enabled for easy tracking and record keeping.

TYPICAL APPLICATIONS

- Vibration measurements in the presence of electrical noise
- Flight and ground vibration testing
- Environmental Stress Screening (ESS)
- Modal analysis

Model	354B04		354B05	
	English:	SI:	English:	SI:
Performance				,
Sensitivity (±5 %)	10 mV/g	1.02 mV/(m/s²)	100 mV/g	10.2 mV/(m/s ²)
Measurement Range	±500 g pk	±4,905 m/s ² pk	±50 g pk	±491 m/s² pk
Frequency Range (±5 %)	0.6 to 10,000 Hz			
Resonant Frequency	≥25 kHz			
Broadband Resolution (1 to 10000 Hz)	0.0005 g rms	0.005 m/s ² rms	0.0003 g rms	0.003 m/s² rms
Non-Linearity [Typical]	≤1 %			
Transverse Sensitivity	≤5 %			
Environmental				
Overload Limit (Shock)	±5,000 g pk	±49,050 m/s² pk	±5,000 g pk	±49,050 m/s ² pk
Temperature Range (Operating)	-65 to +200 °F	-54 to +93 °C	-65 to +200 °F	-54 to +93 °C
Base Strain Sensitivity	0.004 g/με	0.04 (m/s²)/με	0.003 g/με	0.03 (m/s²)/με
Electrical				
Excitation Voltage	24 to 30 VDC			
Constant Current Excitation	2 to 20 mA			
Output Impedance	≤100 Ohm			
Output Bias Voltage	8 to 12 VDC			
Spectral Noise (1 Hz)	170 μg/√Hz	1668 (µm/sec²)/√Hz	170 μg/√Hz	1668 (µm/sec²)/√H:
Spectral Noise (10 Hz)	25 μg/√Hz	245 (µm/sec²)/√Hz	25 μg/√Hz	245 (µm/sec²)/√H
Spectral Noise (100 Hz)	8 μg/√Hz	78 (μm/sec²)/√Hz	8 μg/√Hz	78 (µm/sec²)/√Hz
Spectral Noise (1 kHz)	6 μg/√Hz	59 (μm/sec²)/√Hz	6 μg/√Hz	59 (μm/sec²)/√Hz
Spectral Noise (10 kHz)	4 μg/√Hz	39 (µm/sec²)/√Hz	4 μg/√Hz	39 (µm/sec²)/√Hz
Electrical Isolation (Case)	>10 ⁸ Ohm			
Physical				
Sensing Element	Ceramic / Annular Shear			
Housing Material	Titanium			
Sealing	Hermetic			
Weight	0.51 oz	14.5 gm	0.51 oz	14.5 gm
Electrical Connector	1/4-28 4-Pin			
Supplied Accessories	Quantity 1 of each of the following: Model 081A105 Mounting screw (6-32 x ½ in) Model M081A103 Mounting screw and washer, (M3 x 0.5) Model 039A22 Allen wrench for 6-32 screw Model M039A22 Allen Wrench for M3 screw			

RECOMMENDED CABLES:



General purpose, 10-feet and 20-feet, 1/4-28 four socket plug to triple splice 3 BNC plugs



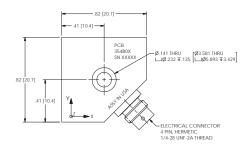
Rugged, flexible, 10-feet and 20-feet, 1/4– 28 four socket plug to triple splice 3 BNC plugs

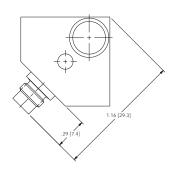


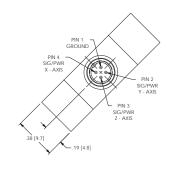
Model 034W10

4-conductor, shielded, 10-feet, $14\!-\!28$ four socket plug to triple splice 3 BNC plugs

 $Special\ Low\ Outgassing\ Cables\ also\ available.$









3425 Walden Avenue, Depew, NY 14043 USA

pcb.com | info@pcb.com | 800 828 8840 | +1 716 684 0001

© 2024 PCB Piezotronics - all rights reserved. PCB Piezotronics is a wholly-owned subsidiary of Amphenol Corporation. Endevco is an assumed name of PCB Piezotronics of North Carolina, Inc., which is a wholly-owned subsidiary of PCB Piezotronics, Inc. Accumetrics, Inc. and The Modal Shop, Inc. are wholly-owned subsidiaries of PCB Piezotronics, Inc. IMI Sensors and Larson Davis are Divisions of PCB Piezotronics, Inc. Except for any third party marks for which attribution is provided herein, the company names and product names used in this document may be the registered trademarks or unregistered trademarks or PCB Piezotronics, Inc., PCB Piezotronics of North Carolina, Inc. (d/b/a Endevco), The Modal Shop, Inc. or Accumetrics, Inc. Detailed trademark ownership information is available at www.pcb.com/trademarkownership.